

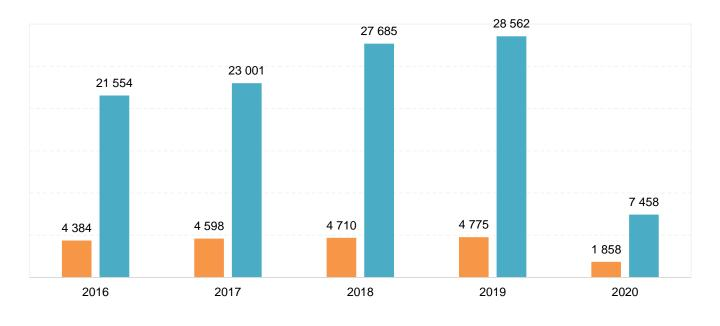
MONTENEGRO STATISTICAL OFFICE **R E L E A S E** No. 34/2 Podgorica, 3 Jun 2021

Nautical tourism 2020

In 2020, the total of 1 858 foreign vessels for entertainment, sport or recreation entered the internal sea waters of Montenegro which indicates a decrease of 61.1% in comparison with 2019. Of the total, there were 1 469 vessels which arrived by sea and 389 vessels which were transported by land.

By type of foreign vessels for entertainment, sport or recreation in the internal sea waters of Montenegro, there were the largest number of arrivals of motor yachts (45.0%), sailboats (28.8%), and other vessels (26.2%).

Number of persons arrived on these vessels in 2020 was 7 458, which indicates a decrease of 73.9% in comparison with 2019. By citizenship, the largest number of arrived persons on these vessels was from: Croatia (8.2%), Great Britain (6.7%), Germany (3.4%), USA (2.5%), Italy (2.1%), France (1.9%), Scandinavian countries (1.7), Austria (1.4), Switzerland (1.2), Slovenia (1.1), Netherlands (1.0), Greece (0,6), Albania (0.3) and other countries (67.9%).

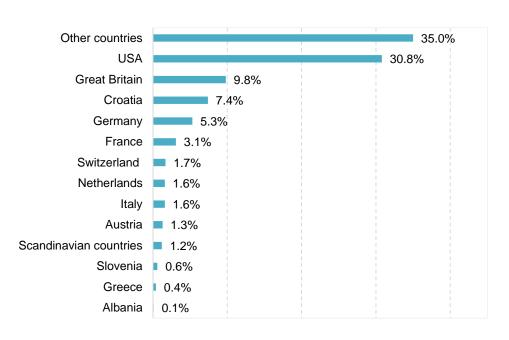


Graph 1 Number of foreign vessels in nautical tourism and persons arrived by vessels

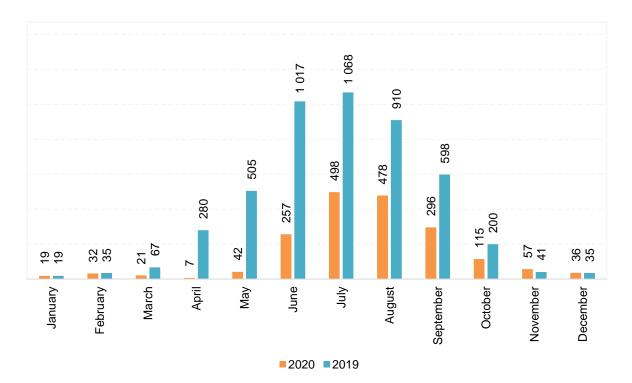
Vessels Persons

	Total	By sea	By land	Total indices <u>2020</u> 2019	Structure
	(1) = (2) + (3)	(2)	(3)	(1)	(1) in %
Total	1 858	1 469	389	38.9	100.0
By flag					
Albania	1	1		25.0	0.1
Austria	25	21	4	23.8	1.3
France	58	51	7	19.3	3.1
Greece	7	7		53.8	0.4
Croatia	137	134	3	19.8	7.4
Netherlands	29	28	1	30.5	1.6
Italy	29	27	2	17.2	1.6
Germany	99	83	16	48.5	5.3
Scandinavian countries	23	23		71.9	1.2
Slovenia	11	10	1	44.0	0.6
Switzerland	32	29	3	39.0	1.7
Great Britain	183	161	22	29.4	9.8
USA	573	356	217	52.9	30.8
Other countries	651	538	113	48.3	35.0
By vessel length					
Up to 6 m	233	59	174	40.7	12.5
From 6 to 8 m	158	102	56	42.7	8.5
From 8 to 10 m	153	109	44	40.5	8.2
From 10 to 12 m	170	142	28	25.3	9.1
From 12 to 15 m	326	252	74	29.4	17.5
From 15 to 20 m	264	252	12	34.8	14.2
Over 20 m	554	553	1	60.7	29.8
By vessel type					
Motor yachts	836	755	81	51.9	45.0
Sailboats	536	441	95	28.1	28.8
Other	486	273	213	38.6	26.2

Table 1 Arrival of foreign vessels for entertainment, sport or recreationin the internal sea waters of Montenegro, 2020



Graph 3 Arrival of vessels by months, 2020

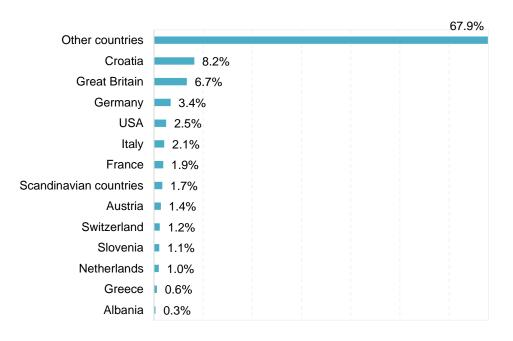


Graph 2 Structure of number of vessels by flag, 2020

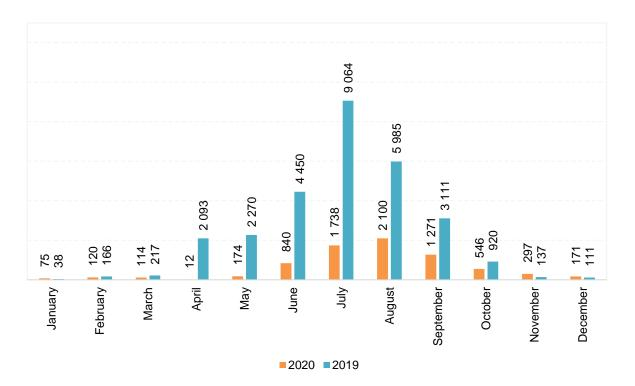
Table 2 Number of persons arrived by vessels,2020

	Total	By sea	By land	Total indices <u>2020</u> 2019	Structure
	(1)=(2)+(3)	(2)	(3)	(1)	(1) in %
Total	7 458	6 840	618	26.1	100.0
By citizenship					
Albania	21	20	1	13.6	0.3
Austria	105	94	11	13.8	1.4
France	141	132	9	12.6	1.9
Greece	48	45	3	19.9	0.6
Croatia	610	606	4	37.7	8.2
Netherlands	74	74		12.6	1.0
Italy	154	148	6	11.1	2.1
Germany	256	231	25	21.2	3.4
Scandinavian countries	130	125	5	29.2	1.7
Slovenia	82	76	6	33.6	1.1
Switzerland	92	87	5	12.1	1.2
Great Britain	496	486	10	16.1	6.7
USA	184	172	12	11.3	2.5
Other countries	5 065	4 544	521	33.1	67.9

Graph 4 Structure of persons arrived by citizenship, 2020



Graph 5 Persons arrived by months, 2020



METHODOLOGICAL NOTES

The aim of the statistical survey on nautical tourism is to obtain data traffic from foreign yachts and other vessels intended for leisure, sport and recreation in the territorial sea of Montenegro, as well as the number of foreign visitors who enter our country by these vessels. Reporting units in this survey are harbour master's offices and their branch offices. Data collection is carried out using the reporting method (TU-17 form).

Motor yacht is a vessel equipped with an engine intended for entertainment, sport or recreation and having according to the common maritime usance, a cabin with at least two beds, a toilet and cooking facilities.

Sailboat is a vessel intended for entertainment, sport or recreation whose main power is wind and it is equipped with a cabin with at least two beds, a toilet and a cooking facility.

Other vessels are boats (made of wood, plastic, rubber and the like) 3 or more meters long or less than 3 meters long if they are equipped with an engine. Included are also motorboats if they do not meet requirements for yachts.

Issued by Statistical Office of Montenegro (MONSTAT) 81000 Podgorica, IV Proleterske 2, Phone (+382) 20 230-811, Fax (+382) 20 230-814

The release prepared by:

Zeljko ZIVKOVIC

contact@monstat.org