

When using the data please name the source

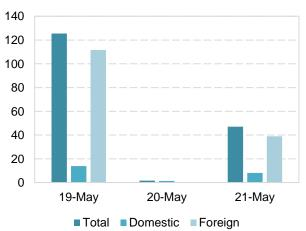
Arrivals and overnight stays of tourists in collective accommodation¹

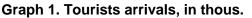
May 2021^(p)

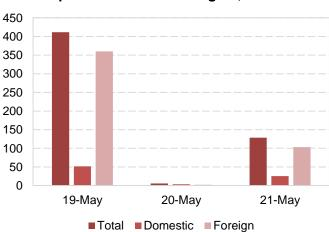
In Montenegro in May 2021, in collective accommodation (camping sites, tourist resorts, vacation facilities, boarding houses, motels, etc.) tourists realised 47 042 arrivals.

In may 2021 number of realised overnight stays is 128 580. Overnight stays of foreign tourists represent 80.2% while the domestic tourists represent 19.8% of all overnight stays in collective accommodation in May 2021.

Concerning the structure of overnight stays by types of resorts in May 2021, the most of them were recorded in seaside resorts (86.4%), the capital (10.1%), mountain resorts (2.1%), and in other tourist resorts and other resorts (1.5%).







Graphic 2. Tourists overnights, in thous.

¹Collective accommodation establishments include hotels, camping sites, tourist resorts, vacation facilities, boarding houses, motels, etc. Collective accommodation establishments do not include individual, so-called "private accommodation" (rented accommodation in houses, rooms and apartments).

Note: The data of the individual, so-called "private accommodation" (rented accommodation in houses, rooms and apartments) will be processed and published annually since 2018, according to the Annual Plan of Official Statistics.

| | | Arrivals of | of tourists | | Overnight stays of tourists | | | | |
|--------------|---------|-------------|-------------|-----------|-----------------------------|----------|-------------|-----------|--|
| Municipality | Foreign | Domestic | Total | Structure | Foreign | Domestic | Total | Structure | |
| | (1) | (2) | (3)=(1)+(2) | (3) in % | (1) | (2) | (3)=(1)+(2) | (3) in % | |
| Total | 38 957 | 8 085 | 47 042 | 100.0 | 103 172 | 25 408 | 128 580 | 100.0 | |
| Andrijevica | - | - | - | - | - | - | - | - | |
| Bar | 770 | 469 | 1 239 | 2.6 | 2 082 | 1 184 | 3 266 | 2.5 | |
| Berane | 166 | 137 | 303 | 0.6 | 220 | 139 | 359 | 0.3 | |
| Bijelo Polje | 58 | 16 | 74 | 0.2 | 60 | 20 | 80 | 0.1 | |
| Budva | 21 894 | 3 716 | 25 610 | 54.4 | 60 134 | 7 901 | 68 035 | 52.9 | |
| Cetinje | 32 | 37 | 69 | 0.1 | 253 | 232 | 485 | 0.4 | |
| Danilovgrad | 61 | 5 | 66 | 0.1 | 121 | 21 | 142 | 0.1 | |
| Gusinje | - | - | - | - | - | - | - | - | |
| Herceg Novi | 2 191 | 1 388 | 3 579 | 7.6 | 7 481 | 10 590 | 18 071 | 14.1 | |
| Kolasin | 286 | 378 | 664 | 1.4 | 457 | 702 | 1 159 | 0.9 | |
| Kotor | 945 | 96 | 1 041 | 2.2 | 2 194 | 172 | 2 366 | 1.8 | |
| Mojkovac | 2 | 5 | 7 | 0.0 | 2 | 17 | 19 | 0.0 | |
| Niksic | 268 | 60 | 328 | 0.7 | 474 | 86 | 560 | 0.4 | |
| Petnjica | - | - | - | - | - | - | - | - | |
| Plav | - | - | - | - | - | - | - | - | |
| Pljevlja | 51 | 66 | 117 | 0.2 | 189 | 91 | 280 | 0.2 | |
| Pluzine | - | - | - | - | - | - | - | - | |
| Podgorica | 4 615 | 855 | 5 470 | 11.6 | 10 423 | 2 511 | 12 934 | 10.1 | |
| Rozaje | 19 | 4 | 23 | 0.0 | 232 | 45 | 277 | 0.2 | |
| Savnik | - | - | - | - | - | - | - | - | |
| Tivat | 3 523 | 568 | 4 091 | 8.7 | 10 583 | 1 105 | 11 688 | 9.1 | |
| Tuzi | - | - | - | - | - | - | - | - | |
| Ulcinj | 3 526 | 106 | 3 632 | 7.7 | 7 461 | 196 | 7 657 | 6.0 | |
| Zabljak | 550 | 175 | 725 | 1.5 | 806 | 360 | 1 166 | 0.9 | |

Table 1 Arrivals and overnight stays of tourists in collective accommodation by municipalities², May 2021

²Due to the small number of reporting units, data for the municipalities of Andrijevica, Gusinje, Petnjica, Plav, Pluzine, Savnik and Tuzi were not presented due to the indirect recognition of reporting units. Data confidentiality is defined in Article 54 of the Law on Official Statistics and the Official Statistical System ("Official Gazette of Montenegro", No. 018/12 of 30.03.2012, 047/19 of 12.08.2019). The data for these municipalities shall not be published until the obtaining written approvals of the reporting units as defined in Article 61 of the Law.

Table 2 Arrivals and overnight stays of foreign tourists in collective accommodationby country of residence, May 2021

| Country | Arrivals | Structure, in % | Overnight stays | Structure, in % |
|---------------------------------------|----------|-----------------|-----------------|-----------------|
| Foreign tourists | 38 957 | 100.0 | 103 172 | 100.0 |
| Europe | 36 641 | 94.1 | 95 003 | 92.1 |
| Albania | 5 353 | 13.7 | 8 398 | 8.1 |
| Austria | 149 | 0.4 | 450 | 0.4 |
| Belgium | 79 | 0.2 | 264 | 0.3 |
| Belarus | 422 | 1.1 | 1 545 | 1.5 |
| Bosnia and Herzegovina | 2 400 | 6.2 | 6 061 | 5.9 |
| Bulgaria | 93 | 0.2 | 274 | 0.3 |
| Czech Republic | 169 | 0.4 | 383 | 0.4 |
| Denmark | 38 | 0.1 | 93 | 0.1 |
| Estonija | 17 | 0.0 | 56 | 0.1 |
| Finska | 52 | 0.1 | 160 | 0.2 |
| France | 374 | 1.0 | 1 258 | 1.2 |
| Greece | 93 | 0.2 | 348 | 0.3 |
| Netherlands | 109 | 0.3 | 242 | 0.2 |
| Croatia | 767 | 2.0 | 1 364 | 1.3 |
| Ireland | 48 | 0.1 | 174 | 0.2 |
| Island | 5 | 0.0 | 16 | 0.0 |
| Italy | 292 | 0.7 | 961 | 0.9 |
| Cyprus | 5 | 0.0 | 28 | 0.0 |
| Kosovo | 7 849 | 20.1 | 16 440 | 15.9 |
| Latvia | 18 | 0.0 | 41 | 0.0 |
| Lithuania | 120 | 0.3 | 289 | 0.3 |
| Luxembourg | 65 | 0.2 | 240 | 0.2 |
| Hungary | 398 | 1.0 | 675 | 0.7 |
| Malta | 67 | 0.2 | 89 | 0.1 |
| Republic of North Macedonia | 902 | 2.3 | 2 468 | 2.4 |
| Norway | 11 | 0.0 | 31 | 0.0 |
| Germany | 602 | 1.5 | 1 824 | 1.8 |
| Poland | 348 | 0.9 | 1 567 | 1.5 |
| Portugal | 55 | 0.1 | 78 | 0.1 |
| Romania | 211 | 0.5 | 610 | 0.6 |
| Russian Federation | 1 489 | 3.8 | 5 027 | 4.9 |
| Slovakia | 60 | 0.2 | 254 | 0.2 |
| Slovenia | 183 | 0.5 | 382 | 0.4 |
| Serbia | 9 382 | 24.1 | 29 404 | 28.5 |
| Spain | 65 | 0.2 | 185 | 0.2 |
| Switzerland (including Liechtenstein) | 193 | 0.5 | 493 | 0.5 |
| Sweden | 88 | 0.2 | 275 | 0.3 |
| Turkey | 1 263 | 3.2 | 3 478 | 3.4 |
| Ukraine | 2 284 | 5.9 | 7 473 | 7.2 |
| United Kingdom | 339 | 0.9 | 1 093 | 1.1 |
| Other European countries | 184 | 0.5 | 512 | 0.5 |

| | | - | follow-up | | |
|---|----------|-----------------|-----------------|-----------------|--|
| Country | Arrivals | Structure, in % | Overnight stays | Structure, in % | |
| Non-European countries | 2 316 | 5.9 | 8 169 | 7.9 | |
| South Africa | 21 | 0.1 | 79 | 0.1 | |
| Other African countries | 77 | 0.2 | 976 | 0.9 | |
| Canada | 62 | 0.2 | 162 | 0.2 | |
| USA | 611 | 1.6 | 1 699 | 1.6 | |
| Other North American countries | 11 | 0.0 | 22 | 0.0 | |
| Argentina | 7 | 0.0 | 12 | 0.0 | |
| Brazil | 22 | 0.1 | 32 | 0.0 | |
| Other Central or South American countries | 62 | 0.2 | 214 | 0.2 | |
| China (including Hong Kong) | 43 | 0.1 | 207 | 0.2 | |
| Japan | 8 | 0.0 | 15 | 0.0 | |
| Republic of Korea | 1 | 0.0 | 4 | 0.0 | |
| Israel | 929 | 2.4 | 2 705 | 2.6 | |
| India | 20 | 0.1 | 68 | 0.1 | |
| Azerbaijan | 63 | 0.2 | 295 | 0.3 | |
| United Arab Emirates | 41 | 0.1 | 84 | 0.1 | |
| Other Asian countries | 222 | 0.6 | 1 368 | 1.3 | |
| Australia | 35 | 0.1 | 101 | 0.1 | |
| New Zeleand | 5 | 0.0 | 10 | 0.0 | |
| Oceania and other territories | 76 | 0.2 | 116 | 0.1 | |

Table 2 Arrivals and overnight stays of foreign tourists in collective accommodationby country of residence, May 2021

Table 3 Arrivals and overnight stays of foreign tourists in collective accommodation by type of place³, May 2021

| | Arrivals | | | | Overnight stays | | | |
|---|----------|----------|-------------|-----------|-----------------|----------|-------------|-----------|
| Type of place | Foreign | Domestic | Total | Structure | Foreign | Domestic | Total | Structure |
| | (1) | (2) | (3)=(1)+(2) | (3) u % | (1) | (2) | (3)=(1)+(2) | (3) u % |
| Total | 38 957 | 8 085 | 47 042 | 100.0 | 103 172 | 25 408 | 128 580 | 100.0 |
| Capital | 4 615 | 855 | 5 470 | 11.6 | 10 423 | 2 511 | 12 934 | 10.1 |
| Seaside resorts | 32 849 | 6 343 | 39 192 | 83.3 | 89 935 | 21 148 | 111 083 | 86.4 |
| Mountain resorts | 855 | 561 | 1 416 | 3.0 | 1 495 | 1 143 | 2 638 | 2.1 |
| Other tourist resorts and other resorts | 638 | 326 | 964 | 2.0 | 1 319 | 606 | 1 925 | 1.5 |

³Capital:Podgorica.

Seaside resorts: Bar, Budva, Kotor, Tivat, Ulcinj and Herceg Novi.

Mountain resorts: Andrijevica, Gusinje, Kolasin, Plav, Pluzine, Rozaje, Savnik and Zabljak. Other tourist resorts and other resorts: Berane, Bijelo Polje, Cetinje, Mojkovac, Niksic, Petnjica, Pljevlja, Danilovgrad and Tuzi.

METHODOLOGICAL NOTES

Data on tourist traffic in collective accommodation (number of arrivals and overnight stays) have been collected by regular Monthly report on tourists arrivals and overnight stays in the collective accommodation establishments (form TU-11). Reports are made according to guest books which are led by reception of collective accommodation establishments (all types of hotels, vacation facilities, boarding houses, motels, tourist resorts, hostels, etc.). Collective accommodation establishments do not include individual, so-called "private accommodation" (rented accommodation in houses, rooms and apartments).

Tourist is a person who spends at least one night in an accommodation facility or some other object for accommodation of tourist, in a place other than his/her place of permanent residence for the reasons of rest or recreation, health, studies, sports, religion, family, business, public missions or meetings. Tourists do not include migrants, border workers, diplomats, member of military forces in the regular duty, refugees, etc. Tourists are not persons who stays longer than 12 consecutive months in place visited, persons engaged in some activity funded from the place of the visit, persons who regularly, daily and weekly travel to the place for work or study, migrants, border workers, diplomatic and consular representatives, refugees, displaced persons, persons in transit who do not formally enter the country, permanent residents who travel to another place with the intention to reside there permanently, people who are temporarily working in Montenegro and receive a salary for their work.

Domestic tourist is a person with permanent residence in Montenegro who temporarily resides in any place of Montenegro, and spends at least one night in accommodation facility.

Foreign tourist is a person with permanent residence outside Montenegro, who temporarily resides in any place in Montenegro, and spends at least one night in an accommodation facility.

The last published data are considered **preliminary**, and becomes final within the defined deadline, as forseen by the Statistical Release Calendar.

Issued and printed by Statistical Office of Montenegro (MONSTAT) 81000 Podgorica, IV Proleterske 2, Phone (+382) 20 230-811, Fax (+382) 20 230-814

The release prepared by:

Zeljko ZIVKOVIC

contact@monstat.org