

# **Quarterly Gross Domestic Product of Montenegro**

3<sup>rd</sup> quarter 2020 <sup>(p)</sup>

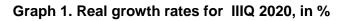
The release presents the preliminary data for quarterly gross domestic product (QGDP), at current and constant prices, by expenditure approach for the III quarter of 2020.

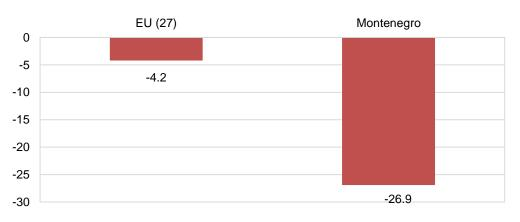
Gross domestic product of Montenegro in the III quarter of 2020 was 1 213.4 million EUR, while in the same period of the previous year it was 1 646.5 million EUR.

The real growth rate of gross domestic product III quarter of 2020 was -26.9%.

	IIIQ 2020(p)
GDP at current prices, mil. EUR	1 213.4
GDP at constant prices, mil. EUR	1 203.3
Nominal growth rate, %	-26.3
Real growth rate, %	-26.9

#### Table 1. Quarterly Gross Domestic Product





(p)- Preliminary data

#### Table 2. Quarterly GDP by expenditure approach at current prices

	Expenditure categories	Value (in thou	Value (in thous. EUR)	
		IIIQ 2019	IIIQ 2020 (p)	
1= (1.1+1.2)	1 Final consumption expenditure	1 088 078	1 129 867	
1.1	1.1 Household final consumption expenditure	878 713	892 286	
1.2	1.2 Government final consumption expenditure	209 365	237 580	
2	2 Gross fixed capital formation	331 455	296 963	
3	3 Changes in inventories	47 139	109 588	
4 = (4.1- 4.2)	4 Net export/import	179 835	-323 012	
4.1	4.1 Export of goods and services	1 048 261	298 366	
4.2	4.2 Imports of goods and services	868 425	621 378	
5= (1+2+3+4)	5 GROSS DOMESTIC PRODUCT	1 646 507	1 213 405	

## Table 3. Structure of quarterly GDP at current prices, %

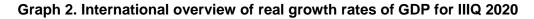
Expenditure categories		Structure QGDP (%)	
		IIIQ 2019	IIIQ 2020 (p)
1= (1.1+1.2)	1 Final consumption expenditure	66.1	93.1
1.1	1.1 Household final consumption expenditure	53.4	73.5
1.2	1.2 Government final consumption expenditure	12.7	19.6
2	2 Gross fixed capital formation	20.1	24.5
3	3 Changes in inventories	2.9	9.0
4 = (4.1- 4.2)	4 Net export/import	10.9	-26.6
4.1	4.1 Export of goods and services	63.7	24.6
4.2	4.2 Imports of goods and services	52.7	51.2
5= (1+2+3+4)	5 GROSS DOMESTIC PRODUCT	100.0	100.0

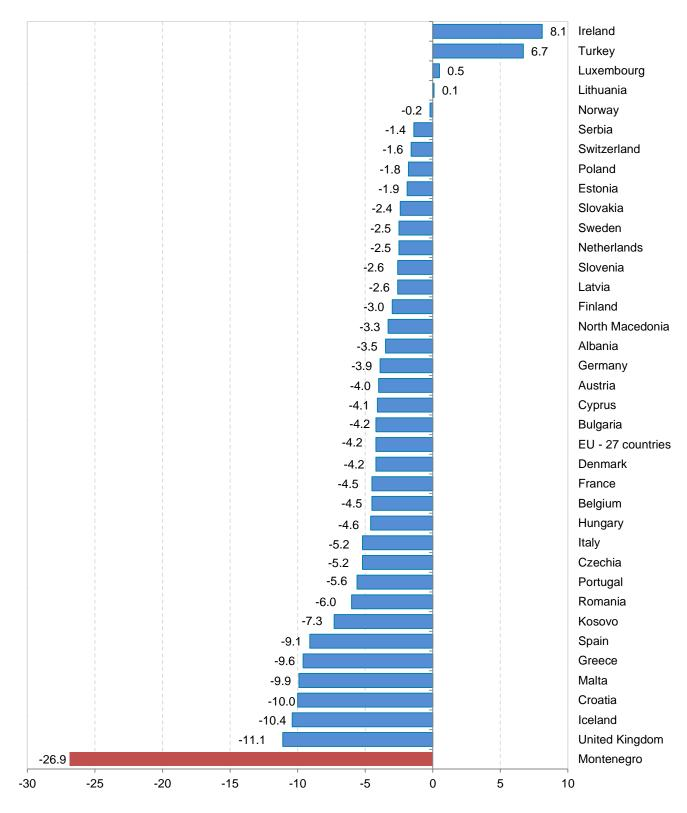
## Table 4. Quarterly GDP by expenditure approach at constant prices

	Expenditure categories	Value (in thous. EUR)	
		IIIQ 2019	IIIQ 2020 (p)
1= (1.1+1.2)	1 Final consumption expenditure	1 072 817	1 107 828
1.1	1.1 Household final consumption expenditure	877 366	897 109
1.2	1.2 Government final consumption expenditure	195 450	210 719
2	2 Gross fixed capital formation	329 148	305 781
3	3 Changes in inventories	74 413	113 369
4 = (4.1- 4.2)	4 Net export/import	134 211	-323 657
4.1	4.1 Export of goods and services	998 433	309 572
4.2	4.2 Imports of goods and services	864 221	633 229
5= (1+2+3+4)	5 GROSS DOMESTIC PRODUCT	1 610 589	1 203 320

## Table 5. Structure of quarterly GDP at constant prices, %

	Expenditure categories	Structure QGDP (%)	
		IIIQ 2019	IIIQ 2020 (p)
1= (1.1+1.2)	1 Final consumption expenditure	66.6	92.1
1.1	1.1 Household final consumption expenditure	54.5	74.6
1.2	1.2 Government final consumption expenditure	12.1	17.5
2	2 Gross fixed capital formation	20.4	25.4
3	3 Changes in inventories	4.6	9.4
4 = (4.1- 4.2)	4 Net export/import	8.3	-26.9
4.1	4.1 Export of goods and services	62.0	25.7
4.2	4.2 Imports of goods and services	53.7	52.6
5= (1+2+3+4)	5 GROSS DOMESTIC PRODUCT	100.0	100.0





Data on real growth rates of GDP are published by Eurostat and can be found on the website: <u>http://ec.europa.eu/eurostat/tgm/refreshTableAction.do?tab=table&plugin=1&pcode=teina011&language=en</u>

#### **METHODOLOGICAL NOTES**

Statistical Office of Montenegro publish results of quarterly gross domestic product (QGDP), at current and constant prices, by expenditure approach.

Applied methodology is harmonized with the System of National Accounts (SNA2008) and European system of accounts (ESA 2010).

The quarterly GDP compilation by expenditure approach is based on the data from the official statistics of Montenegro. According to the Law on Official Statistics and System of Official Statistics (Official Gazette of Montenegro, 18/12) and the Program of statistical surveys 2019 – 2023 (Official Gazette of Montenegro, 07/19) as the main producers of official statistics for the basic components of gross domestic product are defined:

- Statistical Office of Montenegro for statistics of real sector and prices,
- Central Bank of Montenegro for monetary statistics and balance of payments statistics,
- Ministry of Finance for government finance statistics,
- Tax Authority for fiscal revenues statistics,
- Customs Administration for data on import and export of goods.

The main GDP expenditure components are:

- Households final consumption expenditure,
- Government final consumption expenditure,
- Gross fixed capital formation,
- Changes in inventories,
- Export and import of goods and services.

Households final consumption expenditure was compiled on the basis of data from regular statistical surveys of MONSTAT (Household Budget Survey, statistics of agriculture, statistics of industry, external trade statistics and price statistics) as well as data from various administrative sources. Data compilation is based on commodity flow approach on the detailed level of Classification of Individual Consumption of households by Purpose (COICOP).

*Data on Government expenditures* were based on data from Ministry of Finance applying ESA 2010 methodology. Individual Government final consumption includes expenditures on Education, Health and social security and Sport, culture and recreation. Other expenditures of the government are related to collective consumption (general public services, military and civil defence, residential and environmental services, etc). Data on Government final consumption expenditures are in accordance with the Classification of the Functions of Government (COFOG).

*Gross fixed capital formation* data are compiled by commodity flow approach. Compilation of gross fixed capital formation is based on data from regular statistical surveys (foreign trade statistics, construction statistics, survey on investments in fixed assets) as well as data from Tax authority.

*Data on exports and imports of goods and services* are based on the MONSTAT's external trade statistics, data from Customs Administration and Balance of Payment data of Central Bank of Montenegro.

QGDP calculation by expenditure approach is also compiled at constant prices. On the basis of available data extrapolation method is carried out for expenditure category - Government final consumption expenditure, and for other expenditure categories is applied deflation method.

Published by the Statistical Office of Montenegro (MONSTAT) 81000 Podgorica, IV Proleterske 2, Phone: (+382) 20 230-811. Fax: (+382) 20 230-814

The release prepared by:

Department for macroeconomic statistics and national accounts

contact@monstat.org